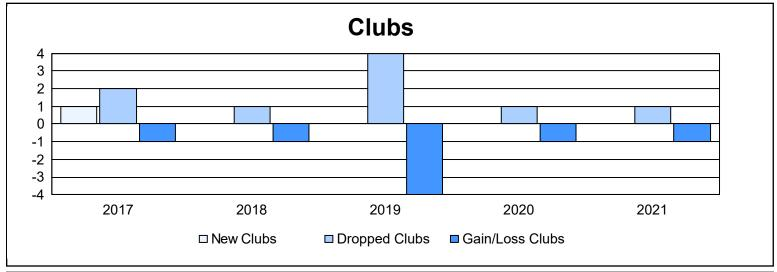
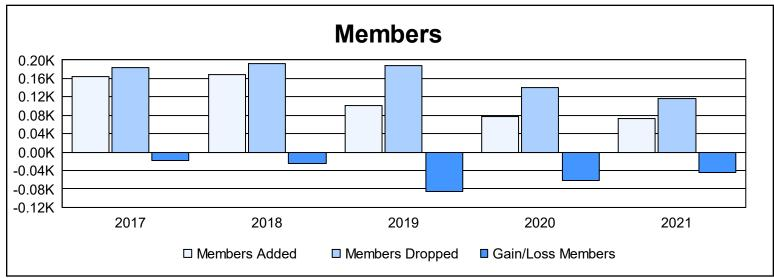
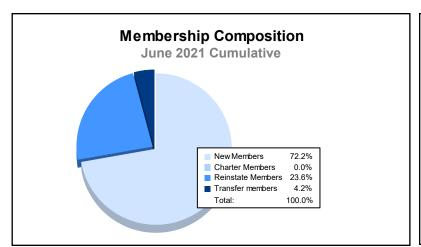
District 12 L

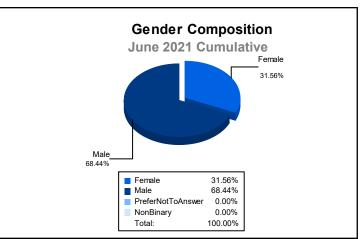
As of June 2021 Cumulative

Year	New Clubs	Dropped Clubs	Gain/ Loss Clubs	New Members	Charter Members	Reinstate Members	Transfer Members	Total Member Added	Total Members Dropped	Gain/ Loss Members
2016-2017	1	2	-1	132	26	2	5	165	184	-19
2017-2018	0	1	-1	107	40	21	1	169	193	-24
2018-2019	0	4	-4	93	0	3	6	102	187	-85
2019-2020	0	1	-1	53	1	17	7	78	140	-62
2020-2021	0	1	-1	52	0	17	3	72	116	-44
Average	0	2	-2	87	13	12	4	117	164	-47









MBR0065 Page 2 of 2 11/15/2021 2:32:05AM